



#### **Features**

- Designed to meet MIL-STD-810 shock and vibration
- Designed to meet EMC/EMI per MIL-STD-461 EMC
- 4U 19-inch rugged rackmount PC server chassis, 22" deep
- Records gigabit, 10-gigabit or 40-gigabit Ethernet streams
- TCP and UDP protocols
- Copper or optical interfaces
- Real-time aggregate recording rates up to 4.0 GB/sec
- Windows<sup>®</sup> Server 2016 workstation with high-performance Intel<sup>®</sup> Core<sup>™</sup> i7 processor
- Up to eight front-panel removable QuickPac SSD drive canisters with four drives each
- Up to 122 terabytes of storage to NTFS RAID disk array
- Multiple RAID levels, including 0, 1, 5, and 6
- SystemFlow® GUI virtual instrumentation panel for fast, intuitive operation
- C-callable API for integration of recorder into application
- File headers include time stamping and recording parameters
- Optional GPS time and position stamping

#### **General Information**

The Talon® RTX 2775 is a turnkey record and playback system that is built to operate under harsh conditions. Designed to withstand high vibration and operating temperatures, the RTX 2775 is intended for military, airborne and UAV applications requiring a rugged system.

The RTX 2775 records gigabit, 10-gigabit, or 40-gigabit Ethernet streams; it is ideal for capturing any type of streaming sources, including live transfers from sensors or data from other computers, and supports both TCP and UDP protocols.

Using highly-optimized disk storage technology, the system guarantees loss-free performance at aggregate recording rates up to 4.0 GB/sec.

Two rear panel SFP+ LC connectors for 850 nm multi-mode or single-mode fibre cables, or CX4 connectors for copper twinax cables accommodate all popular interfaces.

Optional GPS time and position stamping accurately identifies each record in the file header.

### **SystemFlow Software**

The RTX 2775 includes the Pentek System-Flow Recording Software. SystemFlow features a Windows-based GUI (Graphical User Interface) that provides a simple and intuitive means to configure and control the system. Custom configurations can be stored as profiles and later loaded as needed, allowing the user to select preconfigured settings with a single click.

Built on a server-class Windows Server 2016 workstation, the RTX 2775 allows the user to install post-processing and analysis tools to operate on the recorded data.

The RTX 2775 records data to the native NTFS file system, providing immediate access to the recorded data.

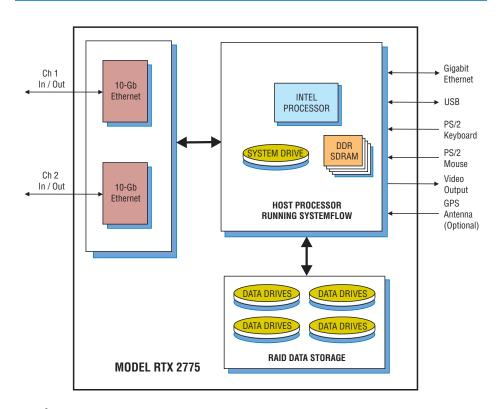
Data can be off-loaded via two rearaccess gigabit Ethernet ports, two USB 3.0 ports or up to four USB 2.0 ports.

## **Rugged Mil-Spec Chassis**

The Talon RTX 2775 uses a shock- and vibration-isolated inner chassis and solid-state drives to assure reliability under harsh conditions. The chassis uses an in-line EMI filter along with rear-panel MIL-style connectors to meet MIL-STD-461 emissions specifications.

Up to eight front-panel removable QuickPac drive canisters are provided, each containing up to eight SSDs. Each drive canister can hold up to 30 TB of data storage and allows for quick and easy removal of mission-critical data.

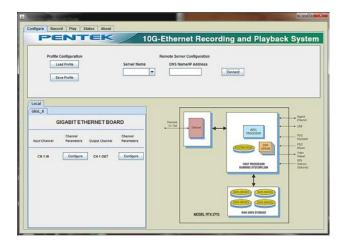
Forced-air cooling draws air from the front of the chassis and pushes it out the back via exhaust fans. A hinged front door with a serviceable air filter provides protection against dust and sand.





# 10-Gigabit Ethernet Extreme Rackmount Recorder

#### ➤ SystemFlow Graphical User Interface



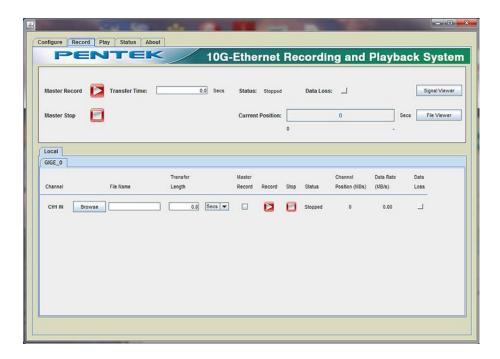
#### **SystemFlow Main Interface**

The RTX 2775 GUI shows a block diagram of the system and provides the user with a control interface for the recording system. It includes Configure, Record, Playback, and Status screens, each with intuitive controls and indicators. The user can easily move between screens to configure parameters, control and monitor a recording, and play back a recorded stream.



#### **SystemFlow Hardware Configuration Interface**

The Configure screen presents operational system parameters including temperature and voltages. Parameters are entered for each input or output channel specifying UDP or TCP protocol, client or server connection, the IP address and port number. All parameters contain limit-checking and integrated help to provide an easier-to-use out-of-the-box experience.



#### **SystemFlow Record Interface**

The Record screen allows you to browse a folder and enter a file name for the recording. The length of the recording for each channel can be specified in megabytes or in seconds. Intuitive buttons for Record, Pause and Stop simplify operation. Status indicators for each channel display the mode, the number of recorded bytes, and the average data rate. A Data Loss indicator alerts the user to any problem, such as a disk full condition.

By checking the Master Record boxes, any combination of channels in the lower screen can be grouped for synchronous recording via the upper Master Record screen. The recording time can be specified, and monitoring functions inform the operator of recording progress.



# 10-Gigabit Ethernet Extreme Rackmount Recorder

#### ➤ SystemFlow API

SystemFlow includes a complete API (Application Programming Interface) supporting control and status queries of all operations of the RTX 2775 from a custom application.

High-level C-language function calls and the supporting device drivers allow users to incorporate the RTX 2775 as a high-performance server front-end to a larger system. This is supported using a socket interface through the Ethernet port, either to a local host or through an internet link for remote, stand-alone acquisition. Recorded NTFS files can be easily retrieved through the same connection.

## **Specifications**

#### PC Workstation (standard configuration)

Operating System: 64-bit Windows Server 2016

**Processor:** Intel Core i7 processor **Clock Speed:** 3.0 GHz or higher

SDRAM: 8 GB standard, optionally up to 64 GB

**Data Storage** 

**Style:** Up to eight front-panel removable QuickPac drive canisters, up to eight 3.8 TB SSDs contained in each canister

Location: Front panel

Capacity: Up to 122.8 TB SSDs Number of Drives: Up to 32 total Supported RAID Levels: 0, 1, 5 and 6

#### **Ten-Gigabit Ethernet Interface**

Option 280: SFP+

Quantity: 2 ports Connector Type: SFP+

Option 281: Multi-mode Fibre Optical

Quantity: 2 ports

Cable: Multi-mode fibre, 850 nm

Connector Type: LC

Max. Cable Length: Up to 300 m Option 282: Single-mode Fibre Optical

Quantity: 2 ports

Cable: Single-mode fibre, 1310 nm

Connector Type: LC

Max Cable Length: Up to 10 km

#### **Physical and Environmental**

**Dimensions:** 19" W x 22" D x 7" H

Weight: 50 lb, approx.

Operating Temp:  $-20^{\circ}$  to  $+50^{\circ}$  C Storage Temp:  $-40^{\circ}$  to  $+85^{\circ}$  C

Relative Humidity: 10% to 95%, non-condensing

Operating Shock: Designed to MIL-STD 810F, method 514.5,

procedures I and VI

Operating Vibration: Designed to MIL-STD 810F, method

514.5, procedure I

EMI/EMC: Designed to MIL-STD 461E, CE101, CE102,

CS101, CS113, RE101, RE102, RS101, RS103

**Input Power:** 85 to 264 VAC, 47–400 Hz, 600 W max.

# **Model RTX 2775 Ordering Information and Options**

## **Interface Options**

# Option -101 Gigabit Ethernet Option -102 10-Gigabit Ethernet Option -103 40-Gigabit Ethernet

#### **Channel Configuration**

Option -201	1-Ethernet port
Option -202	2-Ethernet ports
Option -204	4-Ethernet ports
Option -208	8-Ethernet ports

Note: Option -208 available only with Option -101

#### **Interfaces**

Option -280 SFP+ connectors

Option -281 Multi-mode optical, LC connectors
Option -282 Single-mode optical, LC connectors

Option -284 RJ45 connectors

# **Storage Options**

Option -410	3.8 TB SSD storage
Option -415	7.6 TB SSD storage
Option -420	15.3 TB SSD storage
Option -430	30.7 TB SSD storage
Option -460	61.4 TB SSD Storage
Option -485	122.8 TB SSD Storage

#### **General Options** (append to all options)

Option -261 GPS time and position stamping

Option -264 IRIG-B Time Stamping

Option -625 Front-panel removable OS drive

Option -680 28 VDC power supply

**Contact Pentek for other configurations** 

Storage and Channel-count Options may change, contact Pentek for the latest information

Specifications are subject to change without notice



# Talon RTX Extreme Rackmount Recorders - Mechanical Design

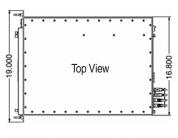


Figure 1. Rackmount RTX chassis is designed to meet or exceed Mil Specs.





Figure 2. Chassis View showing one QuickPac canister partially withdrawn.



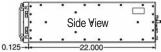


Figure 3. Dimensional drawings of the rackmount enclosure.

#### **Extreme Rackmount Recorders**

Pentek's Talon® RTX Rackmount series recorders are designed to provide a combination of high performance and large storage capacity in a military-specified rackmount chassis. Designed for field operation, the RTX Rackmount series provides up to 122 TB of SSD storage with aggregate recording rates up to 4 GB/sec.

## **Military Specifications**

All Talon RTX rackmount recorders are designed to meet military specifications for temperature, altitude, shock, vibration, radiated emissions, conducted emissions, ESD, sand and dust.

The following list contains these military specifications.

Vibration: MIL-STD-810F, method 514.5
 Shock: MIL-STD-810F, method 516.5
 EMI/EMC: MIL-STD-461E, CE101, CE102, CS101 CS114,

RE101, RE102, RS101, RS103

• ESD: MIL-STD-1686A

• Sand & Dust: MIL-STD-810F, method 510

# **Chassis Design**

All Talon RTX rackmount chassis are specially designed using heavy-duty wrought aluminum extrusions to provide superior torsional strength. Extrusions are partially overlapped for superior EMC. The chassis is 4U in height, with a depth of only 22". A fully-loaded chassis weighs as little as 45 lb.

Rear-panel I/O includes bulk-head mounted SMA connectors, a 4-pin 38999 power connector as well as motherboard I/O. Rear-panels are modular and customizable allowing the end-user to specify the desired connectors.

The Operating System drive can be internally hard-mounted or can be made removable. Additionally an internally-mounted optical DVD writer is optional. All drives, OS, DVD and data drives are protected from dust with EMI filters.



Figure 4. The rear panel includes all analog signal connections and can be customized to suit the application requirements.

#### **QuickPac Canisters**

In order to provide field engineers the ability to quickly remove and replace storage drives in the field, Pentek has developed the QuickPac™ canisters for use in the Talon RTX rackmount chassis. These canisters hold eight SSDs, providing up to 30 TB of storage capacity in each canister. Up to eight QuickPac canisters can be installed in a Talon RTX rackmount chassis, providing a total storage capacity of 122 TB.

Fastened by four thumbscrews, QuickPac canisters can easily be swapped in the field, allowing users to replace those filled with data with new, empty ones with very little down time. QuickPac canisters can be transported to the lab for offload or analysis, using one of Pentek's Talon offload or playback systems.





Figure 5. Front and rear view of the QuickPac canister showing the eight SSDs inside.

#### **Floating Inner Chassis**

In order to withstand conditions of high vibration and shock, the RTX rackmount chassis is designed to isolate all critical system components by placing them on a floating inner chassis.

This inner chassis is suspended using multiaxis mounts that attenuate externally-transmitted shock and vibration energy. This allows the system to perform flawlessly in aircraft, ships, ground vehicles, UAVs or any other areas of high shock or vibration.



Figure 6. The inner chassis floats with respect to the outer enclosure to improve isolation from shock and vibration.



# Talon RTX Extreme Rackmount Recorders - Mechanical Design

# **Cooling and Filtering**

Every RTX recorder includes a highpowered forced air-cooling system, to allow the proper transfer of heat from hot system components out the back of the chassis. Cool air is pulled from the front of the system through the QuickPac drive packs and forced over the hottest system components to ensure optimal cooling.

High-powered fans can be controlled via system software to allow the system to

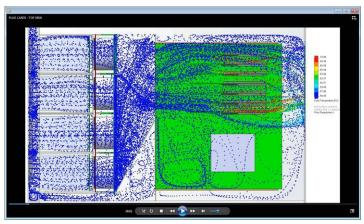


Figure 7. Airflow map shows the extensive ventilation provided to all components inside the RTX rackmount recorder.

run quietly with lower cooling levels or at maximum air flow levels. This can be adjusted to match the user's application.

Every RTX recorder includes filtering necessary to protect the system as well as the surrounding operating environment. EMI filters are placed on the front and rear of the chassis, to protect the surrounding environment from radiated emissions. A removable front panel filter protects the system against dust and sand.

## **Modular Power Supply**

Every Talon RTX rackmount Recorder includes a 600 Watt, 85 – 264 V, 47–400 Hz AC power supply. The power supply has an inline EMI filter to protect against conducted emissions and is isolated from the other electronics in the system, via an isolated chassis compartment. The 400 Hz rating allows every RTX rackmount recorder to operate in aircraft and other environments where smaller, 400 Hz generators are used. For applications that require DC power, 24 V and 28 V DC power supplies are available to replace the AC power supply.

#### **Talon Solutions Chart**

The chart below compares Pentek's different Talon Recording System solutions. As seen here, the RTX Rackmount series provide high performance and large storage capacity in a rugged package that meets high-level military specifications.

Talon Chassis Type	RTS-COTS Rackmount	RTR Portable	RTR Rackmount	RTX Rackmount	RTX 1/2 ATR
Dimensions (H"xW"xL")	7x19x26	13.4x16.9x9.5	7x19x21/26	7x19x22	8.1x7.1x16.5
Weight (lb)	60–85	30–35	45–85	45–60	30–35
Cooling	Forced-air	Forced-air	Forced-air	Forced-air	Conduction
Storage Drive Type	HDD	SSD	SSD	SSD	SSD
Max. Storage Capacity (TB) Max. Record Rate (MB/sec)	60 1600	7.6 1600	38.4 5000	30.7 5000	3.8 500
Drive Removal	Individual (with trays)	Individual (no trays)	Individual (with trays)	QuickPac Canisters	Internal (needs disassembly)
Operating Temperature (deg C)	5 to 45	0 to 50	-10 to 55	–20 to 55	–40 to 71
Operating Altitude (ft)	10,000	10,000	10,000	15,000	65,000
Shock	-	15 g	15 g	MIL-STD-810F Method 516.5	MIL-STD-810F Method 516.5
Vibration	-	1.4 g 20–500 Hz	1.4 g 20–500 Hz	MIL-STD-810F Method 514.5	MIL-STD-810F Method 514.5
EMI/EMC	-	-	-	MIL-STD-461E CE101, CE102, CS101 CS114, RE101, RE102 RS101, RS103	MIL-STD-461E CE101, CE102, CS101 RE101, RE102, RS101
ESD	_	_	_	MIL-STD-1686A	_
Sand and Dust	-	_	-	MIL-STD-810F Method 510	MIL-STD-810F Method 510

# **Appendix A - System Specifications Summary**

Parameter	Condition	Specification
Temperature	Operating Non-operating	-20 <sup>0</sup> C to +55 <sup>0</sup> C -40 <sup>0</sup> C to +70 <sup>0</sup> C
Altitude	Operating Non-operating	0 to 15,000 ft 0 to 40,000 ft
Humidity	Operating	0–95%, non-condensing
Fungus	Operating	No fungus nutrient material shall be used
Shock	Operating	MIL-STD-810F, Method 516.5, Procedure I (functional shock), 20 g half sine, 12 msec in each axis
Vibration	Operating	MIL-STD-810F, Method 514.5, Procedure I
Airborne Noise	Operating	60 dBA max at 1 meter from the equipment
Structure-borne Noise	Operating	Maximum structure-borne noise per MIL- STD-704-2 is no greater than 60 dB one- third octave L <sub>a</sub> , (Type III)
Blowing Dust	Operating	The unit shall resume specified performance after exposed to settling-dust conditions defined in MIL-STD-810F, Method 510, Procedure II - See Note 1
Inclination Angles	Operating	The unit shall maintain specified performance when subjected to:  • A static pitch angle of ±5°  • A list angle of 15°  • A roll angle of 45°

Note 1: Standard maintenance includes cleaning of the dust filter(s) as required.

## **Appendix B - Emissions Specifications Summary**

CE101:	Conducted Emissions, Power Leads, 30 Hz to 10 kHz
CE102:	Conducted Emissions, Power Leads, 10 kHz to 10 MHz
CS101:	Conducted Susceptibility, Power Leads, 30 Hz to 50 kHz
CS114:	Conducted Susceptibility, Bulk Cable Injection, 10 kHz to 400 MHz
CS116:	Conducted Susceptibility, Damped Sinusoidal Transients, Cable and Power Leads,
	10 kHz to 100 MHz
RE101:	Radiated Emissions, Magnetic Field, 30 Hz to 100 kHz
RE102:	Radiated Emissions, Electric Field, 10 kHz to 18 GHz
RS101:	Radiated Susceptibility, Magnetic Field, 30 Hz to 100 kHz
RS103:	Radiated Susceptibility, Electric Field, 10 kHz to 40 GHz

Specifications are subject to change without notice

